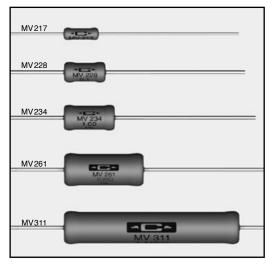
Type MV Low Resistance Power Film Resistors

Values from 0.1 ohm to 50 ohms with Exclusive Non-Inductive Design

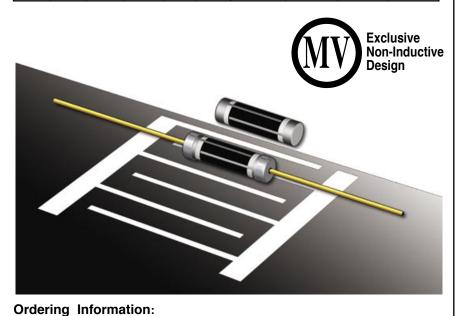
Type MV Low Resistance Power Film Resistors combine Caddock's Exclusive Non-Inductive Design with many high performance capabilities of Micronox® resistance films to achieve these special advantages:

- · Low Resistance from 0.1 ohm to 50 ohms.
- Maximum Operating Temperature up to +275°C.
- · Five Sizes and Power Ratings.
- Full Power Ratings without derating for Non-Inductive Performance.
- See MP900 Series Power Resistor Products for Resistances as Low as 0.005Ω .

The interdigitated terminations in the Type MV resistors provide a multiple-path distribution of the current into parallel resistance sections, which provides low resistance values and non-inductive performance. This Exclusive Non-Inductive Design provides significant performance improvements in high speed or inductance sensitive electronic circuits, including high performance power amplifiers, high-speed data transmission systems, high frequency video amplifiers, current switching circuits, and current sensing circuits.



Model No.	Watt- age	Oper. Temp. (Max.)	Dielect. Strength	Resistance		Dimensions in inches and (millimeters)			Leadwire
				Min.	Max.	A	В	С	Leauwiie
MV217	1.5	275°C	800	0.20 Ω	50 Ω	.400 ±.060 (10.16 ±1.52)	.140 ±.030 (3.56 ±.76)	.025 ±.002 (.64 ±.05)	Solderable
MV228	2.0	275°C	1,000	0.10 Ω	50 Ω	.480 ±.060 (12.19 ±1.52)	.230 ±.030 (5.84 ±.76)	.040 ±.002 (1.02 ±.05)	Solderable
MV234	3.0	275°C	1,000	0.10 Ω	50 Ω	.570 ±.060 (14.48 ±1.52)	.300 ±.030 (7.62 ±.76)	.040 ±.002 (1.02 ±.05)	Solderable
MV261	6.0	275°C	1,000	0.10 Ω	50 Ω	.910 ±.060 (23.11 ±1.52)	.350 ±.040 (8.89 ±.76)	.040 ±.002 (1.02 ±.05)	Solderable
MV311	10.0	275°C	1,000	0.10 Ω	50 Ω	2.000 ±.080 (50.80 ±2.03)	.350 ±.040 (8.89 ±1.02)	.040 ±.002 (1.02 ±.05)	Solderable



MV234 - 0.10 - 1%

Temperature Coeffic

Specifications:

Resistance Tolerance: $\pm 1\%$ (5%, 10% and 20% are also available).

Temperature Coefficient: 5 ohms and above, ± 100 ppm/°C, referenced to +25°C, ΔR taken at -15°C and +105°C.

Below 5 ohms, $\pm (200 \text{ ppm} + 0.00002 \text{ ohm})/^{\circ}\text{C}$, referenced to $+25^{\circ}\text{C}$, ΔR taken at -15°C and $+105^{\circ}\text{C}$.

Insulation Resistance: 10,000 Megohms, min. Momentary Overload: 5 times rated power for 5 seconds, $\Delta R \pm (1 \text{ percent} + 0.001 \text{ ohm}) \text{ max}$.

Thermal Shock: Mil-Std-202, Method 107, Cond. C, $\Delta R \pm (1 \text{ percent} + 0.001 \text{ ohm}) \text{ max}$.

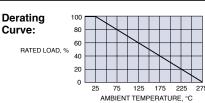
Moisture Resistance: Mil-Std-202, Method 106, $\Delta R \pm (1 \text{ percent} + 0.001 \text{ ohm}) \text{ max}.$

Load Life: 1,000 hours at $\pm 25^{\circ}$ C at rated power, $\Delta R \pm (1 \text{ percent} + 0.001 \text{ ohm}) \text{ max}$.

Encapsulation: High Temperature Silicone Conformal.

Measurement Note: For these specifications, resistance measurement shall be made at a point 0.3 inch (7.62 mm) from the resistor body.





Applications Engineering 17271 North Umpqua Hwy. Roseburg, Oregon 97470-9422 Phone: (541) 496-0700

Fax: (541) 496-0408

Model Number:

Resistor Value:

CADDOCK ELECTRONICS, INC.

e-mail: caddock@caddock.com • web: www.caddock.com For Caddock Distributors listed by country see caddock.com/contact/dist.html Sales and Corporate Office 1717 Chicago Avenue

Riverside, California 92507-2364 Phone: (951) 788-1700 Fax: (951) 369-1151

Tolerance